

GOVERNMENT OF KARNATAKA

DEPARTMENT OF HEALTH & FAMILY WELFARE

COVID-19

MEDIA BULLETIN

DATE: 25.12.2022

The first case of Corona Virus infection, which has caused a pandemic resulting in catastrophic health implications and human miseries throughout the globe, was detected in state on 08.03.2020. It was a case of international traveler returning to Bengaluru Urban.

A robust surveillance system with elaborate contingency plan is in place for limiting the spread of the disease.

In the fight against COVID-19 pandemic an effective intervention in the form of COVID vaccination has been implemented in Karnataka since January 16th 2021 as per Government of India operational guidelines.

The state is addressing the ongoing challenge of COVID 19 through the 5 pillars of Management i.e., "Test- Track- Treat- Vaccinate and Adherence to COVID Appropriate Behaviour".

1	Today's Discharges	42						
2	Total Discharges	4030270						
3	Today's Tests Conducted	3881						
4	Total Tests Conducted							
5	New Cases Reported Today (24.12.2022, 00:00 to 23:59)	22						
6	Total Active Cases	1221						
7	Today's Deaths Reported	0						
8	Total Covid Deaths	40265						
9	Total Positive Cases	4071798						
10	Positivity Rate for the day (24.12.2022, 00:00 to 23:59)	0.88%						
11	Weekly Total Positivity Rate [#]	0.59%						
12	Case Fatality Rate (CFR) for the day (24.12.2022, 00:00 to 23:59)	0.00						
13	Weekly Case Fatality Rate [#]	0.00						

From 19-12-2022 to 25-12-2022

		CUMULATIVE						
SI. No	Intl Airport	No of Intl flights	No of passengers	Passenger tested	Result Recived	Positive Reports	Positive (Nov 22 to Dec 23)	Positive since 2020
1	Bengaluru	29	5908	118	108	0	13	3588
2	Managaluru	4	580	10	0	0	0	678

	Particulars Particulars	Cumulative
Α	Total Passengers screened at Air ports	2076044
В	Total Passengers tested at Airports	66285









COVID-19 Vaccination cove Source: CoWIN	Portal district wise	
	Day 708 (till 3:30 PM)	Cumulative (16.01.2021 to 25.12.2022)
Achievement of HCW 1st dose	O	766588
Achievement of HCW 2nd dose	0	766865
Achievement of HCW Precaution Dose	16	532928
Achievement of FLW 1st dose	0	946313
Achievement of FLW 2nd dose	0	949185
Achievement of FLW Precaution Dose	55	597224
Achievement of 12-14 years 1st dose	2	2324515
Achievement of 12-14 years 2nd dose	1	2149995
Achievement of 15-17 years 1st dose	7	2814426
Achievement of 15-17 years 2nd dose	29	2710515
Achievement of 18-44 years 1st dose	34	29382733
Achievement of 18-44 years 2nd dose	34	29524426
Achievement of 44-59yrs 1st dose	4	11598968
Achievement of 44-59yrs 2nd dose	3	11767578
Achievement of above 60 years 1st dose	3	7320292
Achievement of above 60 years 2nd dose	2	7446151
Achievement of 18+ years Precaution Dose	2862	5679187
Achievement of 60+ years Precaution Dose	198	3590772
Achievement of > 45 years 1st dose	7	18919260
Achievement of > 45 years 2nd dose	5	19213729
Total 1st dose administered	50	55153835
Total 2nd dose administered	69	55314715
Total Precaution Doses administered	3131	10400111
Total Achievement	3250	120868661
Severe AEFIs	0	2
Serious AEFIs	0	23

LABORATORY DATA

Test done details -24-12-2022

Date	Rapid Antigen Detection Test	RT PCR & Other methods	Total Test		
Today	219	3662	3881		
Cumulative Total (For 2022- till today)	3137429	9929678	13067107		
Cumulative Total (For year 2021)	6954678	35436679	42391357		
Cumulative Total (for year 2020)	3726803	10469262	14196065		
Cumulative Total (Tilldate)	13818910	55835619	69654529		

	Genome Sequencing COVID -19 Variants identified till date.											
SI.		March 20	21- Dec-2021	Jan-202	2- Oct-2022	N	ov-22	Grand Total				
No.	VoC/VoI	VOC reported	% contribution	VOC reported	% contribution	VOC reported	% contribution	VOC reported	% contribution			
1	Alpha	156	3.50%	-	-	-		156	0.81%			
2	Beta	8	0.20%	-	-	-		8	0.04%			
3	Delta & its Sublineages	4027	90.70%	599	4.20%	0	0.00%	4626	24.20%			
4	Others (ETA/kappa/pango)	184	4.10%	683	4.80%	296	57.60%	1163	6.09%			
5	Omicron	66	1.50%	12852	90.90%	217	42.30%	13135	68.81%			
5a	i. BA1.1.529	62	93.90.%	1808	14.00%	0	0.00%	1870	14.23%			
5b	ii. BA1	4	6.10%	132	1.00%	0	0.00%	136	1.00%			
5c	iii. BA2	-		9681	75.30%	197	90.70%	9878	75.20%			
5d	iV. BA3*	-	-	19	0.14%	0	0.00%	19	0.14%			
5e	V. BA4*	-	-	102	0.79%	0	0.00%	102	0.77%			
5F	VI. BA5*	-	-	1110	8.60%	20	9.21%	1130	8.60%			
	Total	4441		14134		513		19088				

^{*}Data received from SSU.









Programmatic Updates

Mental Health Counselling Data (held on 24.12.2022)

No of patients counselled	Cumulative No of patients counselled
12	2806957

1	Karnataka has operationalised State Control Room & District Control Room for real time monitoring, address COWIN portal issues, AEFI queries and media scanning.
02	"Corona Watch" Mobile AP-P- can be downloaded from https://covid19.karnataka.gov. inIn this app you can see
	the spots visited by Positive Patients up to 14 days Prior to testing Positive. Also, it shows the nearest First
	Respondent Hospitals and Helpline numbers.
03	During the COVID-19 lockdown period, for assisting public on fever, cold, cough & respiratory
	Problems a unique helpline Number 14410 called "Apthamitra" has been started by Government of
	Karnataka. 210 lines have been reserved for receiving calls of COVID-19.
04	To know the Result of the Covid test using SRF ID, please followthe link-
	https://www.covidwar.karnataka.gov.in/service1

Appeal to Public: Any individual who has been in personal contact with COVID-19 infected person must remain in Home Isolation irrespective of having any symptoms or not. Also, should self-notify if symptomatic to nearest Government Hospital or free call "Aptamitra" Helpline 14410. Follow COVID appropriate behavior such as maintain personal hygiene, wear mask covering both nose and mouth, use tissue paper/handkerchief while coughing or sneezing, frequently wash hands with soap and water or use hand sanitizer, maintain social distance and avoid attending mass social gatherings etc.,

Help us to Help you ←-----Stay Home, Be Safe Let us fight COVID -19 together

All the Guidelines and Advisories are available at State Health and Family Welfare Department Website:

https://karunadu.karnataka.gov.in/hfw/kannada/Pages/covid-19.aspx

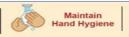
Govt. of Karnataka Official COVID-19 Information Website:

http://covid19.karnataka.gov.in



Date: 25-12-2022

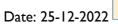




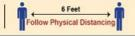


COVID-19 Vaccination Program Information:

	District wise COVID-19 vaccination coverage																				
	Cumulative till 25.12.2022, 3:30 PM (Source: District wise coverage in CoWIN Portal)																				
	District	Achievem	ent Health C	are Worker	Achievem	ent Front L	ine Worker		ent of 12-14 ears		ent of 15-17 ars		ent of 18-44 ars	Achievement	of 45+ years	Achievement of 18+ years	Achievement of 60+ years		Total Ac	hievement	
i.No.		1st Dose	2nd Dose	Precaution Dose	1st Dose	2nd Dose	Precaution Dose	1st Dose	2nd Dose	1st Dose	2nd Dose	1st Dose	2nd Dose	1st Dose	2nd Dose	Precaution Dose	Precaution Dose	1st Dose	2nd Dose	Precaution Dose	Total Doses Administered
1	BBMP	210408	207191	96979	382016	373499	141136	296877	253999	360540	353006	5753466	5656008	2677169	2641552	710535	392763	9680476	9485255	1341413	20507144
2	Belagavi	44526	44842	37886	69149	69200	55580	188091	177662	232766	226870	2092724	2140326	1438527	1477444	338748	286651	4065783	4136344	718865	8920992
3	Mysore	40374	40869	26494	36040	36577	21263	109409	108266	135291	134843	1388554	1406843	1035381	1055059	425175	205494	2745049	2782457	678426	6205932
4	Bellary	22179	22582	19828	21521	21518	14360	126598	119997	157158	150998	1304405	1324103	749071	770149	349008	136782	2380932	2409347	519978	5310257
5	Tumkur	22969	23062	19757	20663	21941	14372	90168	81739	100638	96615	1077154	1076854	914828	927498	152044	108710	2226420	2227709	294883	4749012
6	Kalaburgi	23724	24003	13815	25976	26070	17089	120383	105082	151073	129021	1159209	1183245	658522	685714	109968	73181	2138887	2153135	214053	4506075
7	Vijayapura	16705	16987	12333	27564	27571	23683	100525	98473	118075	106877	1036305	1015323	640278	644916	205403	119414	1939452	1910147	360833	4210432
8	Dakshina Kannada	50259	48851	29835	14148	14561	12149	71764	67971	95995	95016	946161	954723	707609	712529	97966	86515	1885936	1893651	226465	4006052
9	Dharwad	22160	22248	19593	18316	18841	19925	74375	64792	84012	79421	902531	906752	567470	582385	169941	92320	1668864	1674439	301779	3645082
10	Hassan	17500	17787	14047	18294	18897	13663	51464	49004	60599	58060	734116	741252	610291	623254	213720	183481	1492264	1508254	424911	3425429
11	Mandya	15343	15590	13927	14440	15036	13506	54427	51484	60325	59886	691477	715058	633254	653003	211501	180255	1469266	1510057	419189	3398512
17	Bagalkot	18111	18316	13443	26214	26178	13523	81910	71988	93016	88267	840889	835517	538078	543623	95870	86253	1598218	1583889	209089	3391196
13	Raichur	14963	15288	13219	11492	11941	12048	86775	82066	82570	80989	873870	880964	465329	475039	174254	74418	1534999	1546287	273939	3355225
14	Bangalore Urban	35048	34237	20668	28904	30694	28681	56462	50752	62230	61144	949391	927671	388537	377228	200059	64535	1520572	1481726	313943	3316241
15	Chitradurga	13631	14279	14798	29997	29673	32813	60739	54835	75398	73253	700683	706507	541100	549349	126857	129741	1421548	1427896	304209	3153653
16	Shimoga	23171	22797	13571	18194	18046	9178	58274	49836	72244	69858	735648	728291	555569	562340	118355	73369	1463100	1451168	214473	3128741
17	Davanagere	15957	15940	11689	15942	16324	8326	54101	53396	79779	79118	697215	705264	519523	532530	190993	102110	1382517	1402572	313118	3098207
18	Bidar	13603	13863	11365	22582	22945	16648	73134	67095	87225	84531	739471	763553	487415	510184	90559	77011	1423430	1462171	195583	3081184
19	Kolar	14825	15154	13642	17450	18117	19052	55058	51969	76011	72636	721374	749585	452109	470799	178080	127793	1336827	1378260	338567	3053654
20	Haveri	9738	9896	8655	9052	9503	8373	59515	59135	76736	73309	727646	729941	460294	471123	107174	75314	1342981	1352907	199516	2895404
21	Koppal	10231	10361	11026	12267	12632	12448	67181	66478	84047	82401	626239	620205	355346	366324	190115	87252	1155311	1158401	300841	2614553
22	Uttar Kannada	15452	15546	13320	11067	11391	9312	44645	44058	57304	56262	575168	578167	472848	482314	125623	95004	1176484	1187738	243259	2607481
23	Udupi	24295	24328	18839	7315	7576	6848	35901	35876	49357	48946	510549	506789	463451	463221	130949	144091	1090868	1086736	300727	2478331
24	Chikkaballapur	9716	9917	8895	10768	11064	8790	44788	43144	59060	58221	546686	546235	417608	425193	173205	91868	1088626	1093774	282758	2465158
25	Yadgir	6254	6430	6406	17768	17807	12716	63198	52336	63322	58138	529578	547723	290146	306054	177623	59188	970266	988488	255933	2214687
26	Ramanagara	9262	9591	9081	12907	13415	13417	34080	31281	40069	38507	450293	462516	357842	365572	126080	119433	904453	920882	268011	2093346
27	Bangalore Rural	11353	11615	9578	17595	18578	15719	39917	37789	41353	39324	512681	551534	297267	297660	129720	50309	920166	956500	205326	2081992
78	Chikamagalur	10132	10312	8314	7874	8245	4865	33889	33572	42408	42131	422991	435008	379065	383921	118162	74126	896359	913189	205467	2015015
29	Gadag	10367	10521	9147	8980	9231	7012	41930	38755	59182	57720	487345	480132	313440	317526	77306	61522	921244	913885	154987	1990116
30	Chamarajanagar	7991	8109	7021	7016	7221	6367	30428	28833	32325	31739	427916	419676	351582	357558	103272	91148	857258	853136	207808	1918202
31	Kodagu	6341	6353	5757	4802	4893	4362	18509	18332	24318	23408	220998	228661	180311	182668	60922	40721	455279	464315	111762	1031356
	Total	766588	766865	532928	946313	949185	597224	2324515	2149995	2814426	2710515	29382733	29524426	18919260	19213729	5679187	3590772	55153835	55314715	10400111	120868661











	Districtwise Abstract of COVID-19									
SI. No	District Name	Today's Positives	Total Positives	Today's Discharges	Total Discharges	Total Active Cases	Today's Reported Covid Deaths	Total Covid Deaths	Death due to Non- Covid reasons #	
1	Bagalakote	0	41207	0	40838	0	0	369	0	
2	Ballari	0	117391	0	115587	15	0	1787	2	
3	Belagavi	0	101821	0	100808	5	0	1006	2	
4	Bengaluru Rural	0	80369	0	79457	0	0	912	0	
5	Bengaluru urban	19	1876590	40	1858418	1181	0	16990	1	
6	Bidar	0	30055	0	29631	0	0	420	4	
7	Chamarajanagara	0	44377	0	43838	0	0	528	11	
8	Chikkaballapura	0	56171	0	55706	2	0	462	1	
9	Chikkamagaluru	0	58078	0	57671	0	0	407	0	
10	Chitradurga	0	46593	0	46351	0	0	242	0	
11	Dakshina Kannada	0	137191	0	135329	0	0	1852	10	
12	Davanagere	0	58172	0	57544	0	0	628	0	
13	Dharwada	ada 0 8		0	84975	0	0	1409	7	
14	Gadag	0	30696	0	30357	0	0	339	0	
15	Hassana	0	145823	0	144509	3	0	1309	2	
16	Haveri	0	27226	0	26552	0	0	674	0	
17	Kalaburagi	0	77651	0	76760	0	0	891	0	
18	Kodagu	0	50856	0	50500	1	0	354	1	
19	Kolara	0	64191	0	63521	3	0	667	0	
20	Koppala	0	41584	0	41040	0	0	544	0	
21	Mandya	0	102444	0	101732	0	0	712	0	
22	Mysuru	1	233975	0	231397	6	0	2572	0	
23	Raichuru	0	46321	0	45952	0	0	369	0	
24	Ramanagara	0	31318	0	30969	0	0	349	0	
25	Shivamogga	1	84651	2	83502	3	0	1145	1	
26	Tumakuru	0	160875	0	159652	0	0	1223	0	
27	Udupi	1	96450	0	95899	1	0	550	0	
28	Uttara Kannada	0	72038	0	71219	0	0	819	0	
29	Vijayapura	0	41232	0	40709	1	0	522	0	
30	Yadagiri	0	30025	0	29814	0	0	211	0	
31	Others*	0	36	0	33	0	0	3	0	
	Total	22	4071798	42	4030270	1221	0	40265	42	

 $^{{\}it ^{\rm A}Others include \ Cases of other \ States \ and \ International \ Quarantined \ Passengers.}$ #Cumulative total of Non COVID deaths reported till today.}









Annexure – I

Today's Discharges									
Sl.No	District Name	Total	Patient Number*						
1	Bagalakote	0	0						
2	Ballari	0	0						
3	Belagavi	0	0						
4	Bengaluru Rural	0	0						
5	Bengaluru Urban	40	4127856 4127860 4127861 4127876 4127884 4127887 4127897 4127901 4127904 4127909 4127911 4127913 4127917 4127933 4127934 4127965 4127994 4127995 4128003 4128007 4128017 4128021 4128027 4128030 4128032 4128033 4128044 4128051 4128057 4128066 4128072 4128074 4128088 4128090 4128094 4128096 4128121 4128130 4128139 4128189						
6	Bidar	0	0						
7	Chamarajanagara	0	0						
8	Chikkaballapura	0	0						
9	Chikkamagaluru	0	0						
10	Chitradurga	0	0						
11	DakshinaKannada	0	0						
12	Davanagere	0	0						
13	Dharwada	0	0						
14	Gadag	0	0						
15	Hassana	0	0						
16	Haveri	0	0						
17	Kalaburagi	0	0						
18	Kodagu	0	0						
19	Kolara	0	0						
20	Koppala	0	0						
21	Mandya	0	0						
22	Mysuru	0	0						
23	Raichuru	0	0						
24	Ramanagara	0	0						
25	Shivamogga	2	4127960 4127962						
26	Tumakuru	0	0						
27	Udupi	0	0						
28	Uttara Kannada	0	0						
29	Vijayapura	0	0						
30	Yadagiri	0	0						
	Total	42							

^{*} Patient numbers are State P Code

Annexure – 2

No COVID-19 Death reported today.







